

#### Asian Journal of Economics, Business and Accounting

Volume 23, Issue 7, Page 1-15, 2023; Article no.AJEBA.92531 ISSN: 2456-639X

# Performance of Islamic Banks Using the Islamicity Performance Index Approach on Islamic Banks in Indonesia and Malaysia

## Wieta Chairunesia a\*

<sup>a</sup> Accounting Study Program, Faculty of Economics and Business, Universitas Mercu Buana, Jl. Raya Meruya Selatan, Kembangan, West Jakarta, Indonesia.

#### Author's contribution

The sole author designed, analysed, interpreted and prepared the manuscript.

#### Article Information

DOI: 10.9734/AJEBA/2023/v23i7941

#### Open Peer Review History:

This journal follows the Advanced Open Peer Review policy. Identity of the Reviewers, Editor(s) and additional Reviewers, peer review comments, different versions of the manuscript, comments of the editors, etc are available here:

<a href="https://www.sdiarticle5.com/review-history/92531">https://www.sdiarticle5.com/review-history/92531</a>

Received: 26/11/2022 Accepted: 31/01/2023 Published: 07/02/2023

#### Original Research Article

#### **ABSTRACT**

This research aims to analyze and compare the performance of Islamic banks with the Islamicity Performance Index approach on Islamic banks in Indonesia and Malaysia.

This type of research is a descriptive quantitative research. The sampling technique used is purposive sampling. The research was conducted on Islamic banks in Indonesia and Malaysia for 4 years, 2017-2020.

This comparative research is expected to be an evaluation material for Indonesian Islamic banks to continue to improve their performance in order to catch up with Islamic banks in Malaysia. So the purpose of this research proposal is to analyze and compare the effect of the soundness of Islamic banks based on the Islamicity Performance Index on Islamic banks in Indonesia and Malaysia.

The results of this study indicate that there are significant differences in the performance of Islamic banks based on the Equitable Distribution Ratio-Qardh in Islamic banks in Indonesia and Malaysia,

while the performance of Islamic banks based on the Profit Sharing Ratio, Zakat Performing Ratio and Halal vs. Non-Halal Income Ratio, there is no significant differences in Islamic banks in Indonesia and Malaysia.

Keywords: Islamic bank performance; Islamicity performance index; global Islamic economic report; financial industry.

#### 1. INTRODUCTION

Islamic finance has become one of the fastest growing sectors in the global financial industry in the last 10 years. The Global Islamic Economic Report (2020) estimates the value of Islamic financial assets to increase by 13.9 percent in 2019, from \$2.52 trillion to \$2.88 trillion. Furthermore, in 2021, in line with increasing global trends, Islamic finance in Indonesia will grow positively in the midst of the pandemic. From the banking side in May 2021, Islamic banking assets grew 15.6 percent (year-on-year) or reached IDR 598.2 trillion [1-4].

In the 2020/2021 Global Islamic Economic Index, Indonesia ranks fourth, an increase of 1 position from the previous year. Indonesia is currently in the Top 10 in all categories, with improvements in the Halal Food, Pharma & Cosmetics, and Media & Recreation categories [5-7]. Meanwhile, Malaysia ranks first with a GIEI score of 290,2. In other words, Indonesia is 3 places behind with a GIEI score of 91.2.

"According to records from the Directorate General of Population and Civil Registration (Dukcapil) of the Ministry of Home Affairs, the total population of Indonesia is 272.23 million in June 2021. Of this number, 236.53 million

people (86.88%) are Muslims" [8]. However, with the large number of Muslim population in Indonesia not comparable to the market share of Islamic banking, the market share of Islamic banking in Indonesia is still relatively small compared to conventional banking [9,10].

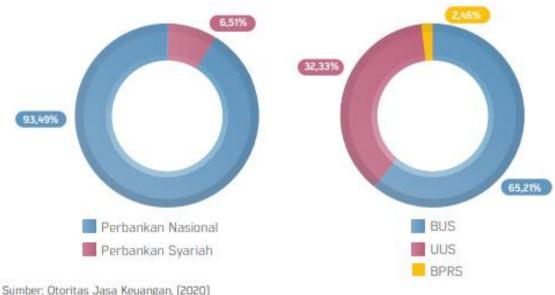
Meanwhile, Malaysia with a Muslim population of 61.3% out of a total of 32.7 million people [11], is able to penetrate Islamic banking even more with a market share of 29% [12].

This shows that Indonesian Islamic banking should continue to educate the public about the concept of sharia that is implemented so that more people turn to Islamic banking so as to increase the market share of Islamic banking.

As a bank whose operational activities are based on sharia principles, the performance evaluation of Islamic banks is not only carried out by conventional financial performance calculations, but can be evaluated based on sharia objectives (maqasid sharia) so that it can be seen whether the operational activities of Islamic banks are in accordance with sharia principles or not. not yet [13-15]. One method of evaluating the performance of Islamic banks is the Islamicity Performance Index.

	Country	GIEI
1.	Malaysia	290,2
2.	Saudi Arabia	155,1
3.	UAE	133,0
4.	Indonesia	91,2
5.	Jordan	88,1
6.	Bahrain	86,9
7.	Kuwait	73,3
8.	Pakistan	70,9
9.	Iran	64,0
10.	Qatar	63,1

List 1. Ranking global Islamic Economic index 2020/2021 Source: ojk.go.id



mer. storing sand reducing in [Loca]

Image 1. Global Islamic economic index

The Islamicity Performance Index is an alternative for measuring the performance of Islamic banks formulated by Hameed et al. [16]. With the Islamicity Performance Index, a sharia bank can evaluate its performance whether it is in accordance with sharia principles. The Islamicity Performance Index is measured by six indicators, including Zakat Performance Ratio (ZPR), Profit Sharing Ratio (PSR), Equitable Distribution Ratio (EDR), Directors-Employee Welfare Ratio (DEWR), Islamic Investment vs. Non-Islamic Investment Ratio (IIR), and Islamic Income vs. Non Islamic Income (IsIR).

#### 1.1 Problem Identification

Based on this description, it can be formulated the problems to be studied in this study, namely:

Is there a difference in bank performance using the Islamicity Performance Index approach for Islamic banks in Indonesia and Malaysia?

#### 2. LITERATURE REVIEW

#### 2.1 Sharia Enterprise Theory

The Sharia Enterprise theory put forward by Triyuwono [17] in his research illustrates that entities have an obligation to account for their performance to company owners, but are also responsible to wider stakeholders, namely Allah SWT, humans and nature.

The Sharia Enterprise theory implies that every operational activity carried out by a sharia bank must be in accordance with sharia principles that Allah SWT has set.

Evaluation of the performance of Islamic banks should use the rules that are in accordance with sharia principles that promote the values of justice. This certainly can be more reassuring for customers because it is in accordance with sharia principles. In addition, with this theory, it can distinguish Islamic banks from conventional banks.

#### 2.2 Sharia Bank Performance

Performance is a measure of the achievement of an entity in carrying out the targets that have been set in each of its operational activities. Measuring performance for a bank is very important because the performance results are a description of the achievements that have been made during its operational activities so that it can also be known about the health condition of the bank (Cakhyaneu, 2018).

"Banks with good performance are banks that can maintain and maintain public trust, can carry out intermediation functions, can help smooth payment traffic and can be used by the government in implementing various policies, especially monetary policy" [18]. So that banks can determine business strategies in the future and are expected to provide better services for customers and help the government in terms of the country's economy.

## 2.3 Concept of Islamicity Performance Index

Hameed et al. [16] formulate an alternative for measuring the performance of Islamic banking through an index called the Islamicity Performance Indices, which consists of the Islamicity Performance Index and the Islamicity Disclosure Index. With the Islamicity Performance Index, a sharia bank can evaluate its performance whether it is in accordance with sharia principles. The performance of Islamic banks which are evaluated using the Islamicity Performance Index is not only from a financial perspective but also from a shariah perspective, whether Islamic banks have complied with the principles of justice, halal and sanctification.

In the Islamicity Performance Index there are seven indicators used to measure performance [16], namely:

#### A. Profit Share Ratio (PSR)

In fulfilling the principles of justice. Islamic banks in order to gain profits must also pay attention to the interests of other parties, namely customers. Therefore, according to the principles of justice, Islamic banks are not allowed to conduct transactions that harm customers by charging high interest rates to cover bank risk. So Islamic banks always use contracts in every process of financing transactions to offer profit sharing, namely mudharabah and musyarakah contracts. Mudharabah is a business cooperation contract between 2 (two) parties, in which the first party acts as the owner of the funds (shaibul mal) which provides all the capital (100%), while the other party acts as a business manager or mudharib1. Technically, mudharabah is a profit partnership, where one party (rabbul mal) provides capital and the other party (mudharib) provides labor [19]. "A musyarakah contract is a cooperation contract between two or more parties for a particular business in which each party provides a portion of the funds with the provision that profits will be shared according to the agreement, while losses are borne according to the portion of each fund" [20]. Here are the equations for measuring the Profit Share Ratio [21]:

$$\frac{PSR}{=\frac{\textit{Mudharabah Financing} + \textit{Musyarakah Financing}}{\textit{Total Financing}}}$$

#### B. Zakat Performance Ratio (ZPR)

Zakat in terms is purification and growth, and in terminology zakat is part of Islamic law as worship relating to the property of a person who has fulfilled the conditions and is required to carry it out [22]. According to PSAK 101, zakat management activities starting from the initial balance of zakat funds, sources of zakat funds, the amount of zakat funds distributed and the final balance of zakat funds are presented in separate reports in the form of Reports on the Use of Zakat and Use of Funds.

Zakat performance can be measured by how much Islamic banks channel their zakat funds from the company's net worth or net assets. It can be interpreted that Islamic banks can be said to be ideal, if the greater their net assets, the greater the distribution of zakat funds [23].

Net worth in question is the amount of net worth or not mixed with debt. Thus, the components of the calculation of the Zakat Performance Ratio (ZPR) can be ascertained to meet the zakat requirements, namely the assets used for zakat distribution are not assets resulting from debt [16]. The following is the equation for Zakat Performance Ratio (ZPR):

$$ZPR = \frac{Zakat}{Net \ Asset}$$

#### C. Equitable Distribution Ratio (EDR)

The EDR indicator basically explains how the performance of income distribution obtained by Islamic banks to stakeholders. The stakeholders in question are recipients of qardh loans, bank employees expenses, shareholders or dividends and the company's net profit. The EDR indicator used in this study is based on Qardh loans. Etymologically qardh means to decide [24]. According to Antonio (2001:131) qardh loans is the giving of property to other people that can be billed or asked for back or in other words lend without expecting anything in return. Total income is calculated first minus zakat and taxes [16]. The formulation of the EDR indicator is as follows:

$$Qardh = \frac{Qardh}{Income - (Zakat + Tax)}$$

Employee Expense 
$$= \frac{Employee \ Expense}{Income - (Zakat + Tax)}$$

$$Shareholder = \frac{Dividen}{Income - (Zakat + Tax)}$$

$$Net \ Profit = \frac{Net \ Profit}{Income - (Zakat + Tax)}$$

## D. Directors-Employees Welfare Ratio (DEWR)

The Directors-Employee Welfare Ratio (DEWR) indicator aims to identify how much money is used to spend on director salaries compared to the money used for employee welfare. Employee welfare includes salary, training and others (Lutfiandari & Septiarini, 2016). The formulation of the DEWR indicator is as follows [16]:

$$DEWR = \frac{\sum Director\ Salaries}{\sum Permanent\ Employee\ Salaries}$$

# E. Islamic Investment Vs Non Islamic Investment (IIR)

It is required for Islamic banks to properly disclose all halal investments as well as prohibited investments. Failure to disclose information regarding investment activities carried out by Islamic banks will provide an inaccurate picture of their business activities (Makruflis, 2019). The formulation of Islamic Investment vs. Non-Islamic Investment Ratio (IIR) indicators according to Hameed et al. [16] are as follows:

$$IIR \\ = \frac{Halal\ Investment}{Halal\ Investment + Nonhalal\ Investment}$$

## F. Islamic Income vs Non-Islamic Income Ratio

Income is the result of activities carried out by Islamic banks. Income can be obtained from profit sharing and fund distribution activities to customers (Ismail, 2018). Non-halal income (Non-Islamic Income) is receipts or cash in non-halal transactions (Harkaneri & Reflisa, 2018). Islamic banking in its business activities is

sometimes inseparable from activities that generate non-halal revenues. In this regard, the DSN-Indonesian Ulema Council Fatwa in its fatwa states that sharia economic activities in Indonesia have not been completely separated from the conventional economic system which still earns income from usury (Lenap, 2019).

The formulation of the indicator of Islamic Income vs. Non Islamic Income Ratio (IsIR), as follows [16]:

$$IsIR = \frac{Halal\ Income}{Halal\ Income + Nonhalal\ Income}$$

#### 2.3 Previous Research

Sabirin's research [25] "Islamicity In Performance Index and Financial Health of Islamic Commercial Banks in Indonesia with the 2016-2019 observation year, the results of the analysis show that the islamicity performance index for zakat performance, directors-employee welfare, and Islamic investment has a positive and significant impact, respectively. on the financial health of BUS in Indonesia, this means that the better the three variables, the better the financial health of BUS in Indonesia. Meanwhile. the islamicity performance index for profit sharing, equitable distribution, Islamic income does not have a significant effect on the financial health of Islamic commercial banks in Indonesia. this is due to the low level of profit sharing, the small level of equitable distribution, and not all Islamic banks disclose income. non-halal".

In another study Kurniawan et al. [23] with "the title Financial Performance Analysis of Islamic Commercial Banks in Indonesia based on the Islamicity Performance Index for the 2015-2019 Period, resulting in an analysis that Panin Dubai Syariah Bank is the best bank in terms of PSR indicators. The ZPR value for BUS in Indonesia is still low. BNI Syariah is a sharia bank that has the highest score on the ZPR indicator. The EDR shows that Bank Syariah Mandiri has the highest average score. The DEWR indicator shows that Bank BTPN Syariah has a fairly high level of disparity between directors and employees. IIR and IsIR BUS show that in general they have implemented business performance in the halal sector. While overall the predicate is quite satisfactory".

Destiani et al. (2021) "with the research title Islamicity Performance Index In Improving

Profitability of Indonesian Islamic Banks, the results of the analysis of this study indicate that Profit Sharing Ratio (PSR) has a significant negative effect on the level of profitability of Islamic State-owned banks, Zakat Performance Ratio (ZPR) has a significant positive effect on the level of profitability State-owned Islamic banks, Equitable Distribution Ratio (EDR) has a significant negative effect on the level of profitability of Islamic State-owned banks and. Islamic Income vs. Non-Islamic Income has no significant effect on the level of profitability of Islamic State-owned banks."

Sadiah [26] "with the research title Financial Performance Assessment Analysis Of Sharia Commercial Banks Using Islamicity Performance Index (Comparative Study of Indonesia and Malaysia in 2013-2018), the results of the analysis of this study indicate that There is a significant difference between the performance of Islamic commercial banks in Indonesia and Malaysia on all Islamicity Performance Index ratios, except for the gard ratio and directors employee welfare ratio. Indonesian Islamic commercial banks have higher scores than Malaysian Islamic commercial banks in profit sharing ratio, zakat performance ratio, employee expenses ratio, and Islamic income vs. non-halal income ratio. As for the shareholders ratio and net profit ratio, Malaysian Islamic banks have a better score".

The Islamicity Performance Index is an alternative to measuring the performance of Islamic banks formulated by Hameed et al. [16]. With the Islamicity Performance Index, Islamic bank performance can be evaluated whether it is in accordance with sharia principles. The Islamicity Performance Index is measured by six indicators, including Zakat Performance Ratio (ZPR), Profit Sharing Ratio (PSR), Equitable Distribution Ratio (EDR), Directors-Employee Welfare Ratio (DEWR), Islamic Investment vs Non-Islamic Investment Ratio (IIR), and Islamic Income vs Non Islamic Income (IsIR).

#### **Hypothesis:**

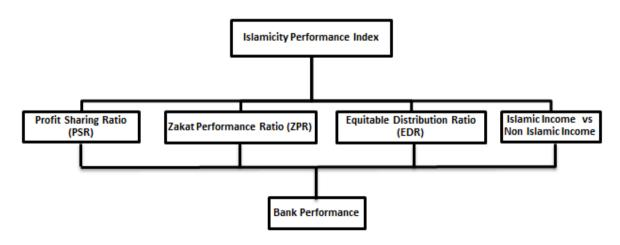
H0: There are differences in bank performance using the Islamicity Performance Index approach between Islamic banks in Indonesia and Malaysia

#### 3. RESEARCH METHODS

#### 3.1 Type of Research

This type of research is descriptive qualitative research, namely research that aims to describe or reveal events or facts. circumstances, phenomena, variables and circumstances occurred during that the research bγ presenting what actually happened.

### Indonesia Islamic Bank vs Malaysia Islamic Bank



**Chart 1. Theoretical framework** 

## 3.2 Variable Research and Operationalization

#### 3.2.1 Profit share ratio

In fulfilling the principles of justice, Islamic banks in order to gain profits must also pay attention to the interests of other parties, namely customers. Therefore, according to the principles of justice, Islamic banks are not allowed to conduct transactions that harm customers by charging high interest rates to cover bank risk. So Islamic banks always use contracts in every process of financing transactions to offer profit sharing, namely mudharabah and musyarakah contracts.

#### 3.2.2 Zakat performance ratio (ZPR)

Zakat performance can be measured by how much Islamic banks channel their zakat funds from the company's net worth or net assets. It can be interpreted that Islamic banks can be said to be ideal, if the greater their net assets, the greater the distribution of zakat funds [23].

#### 3.2.3 Equitable distribution ratio (EDR)

The EDR indicator basically explains how the performance of income distribution obtained by Islamic banks to stakeholders. The stakeholders in question are recipients of qardh loans, bank employees, shareholders or dividends and the company's net profit. Total income is calculated first minus zakat and taxes [16]. In this research, we use EDR based on recipients of qardh loans.

## 3.2.4 Islamic income vs non Islamic income (IsIR)

Income is the result of activities carried out by Islamic banks. Income can be obtained from profit sharing and fund distribution activities to customers (Ismail, 2018). Non-halal income is receipts or cash in non-halal transactions (Harkaneri & Reflisa, 2018).

#### 3.2.5 Population and research samples

The population in this study uses Islamic banks in Indonesia and Malaysia for the 2017-2020 research period.

Sampling was done by purposive sampling which is part of the non-probability sampling method. This sampling technique is used to select certain target groups that are adjusted to the criteria of the researcher.

#### 3.2.6 Data collection technique

The type of data obtained in this study is documentary data. The source of data used in this study is secondary data, namely data on the company's audited financial statements for 2017-2020.

The method used in collecting data in this research is done by categorizing and classifying written data related to research problems, both from documents, books, and other sources.

#### 3.2.7 Data analysis method

The type of research used is descriptive quantitative research, namely the approach of describing data by referring to indicators of bank financial performance assessment based on the Islamicity Performance Index and data processing through statistical or mathematical methods collected from secondary data. It is expected that the conclusions obtained in a study are more measurable and comprehensive. The data presentation analysis method used is comparative analysis, namely to compare the financial performance of Islamic banks in Indonesia and Malaysia.

List 2. Criteria of the Sample

Criteria of Sample	Indonesia	Malaysia	Total
Sharia Commercial Bank registered with the Indonesian Financial Services Authority and the Malaysian Stock Exchange in the 2017-2020 period	14	16	30
Islamic Commercial Banks which provide the data needed in research in the 2017-2020 period	6	7	13
Total Sample	8	9	17
Total data used during the 2017-2020 period	32	36	68

#### 4. RESULTS AND DISCUSSION

#### 4.1 Profit Sharing Ratio

Based on the table below, it is known that there are 32 data on Profit Sharing Ratio for Indonesia, while for Malaysia there are 36 data. The average value of the Profit Sharing Ratio of Commercial Islamic Banks in Indonesia is 0.42623, while the Profit Sharing Ratio of Islamic Banks in Malaysia is 0.32793. Thus, it can be concluded that there is a difference in the Profit average Sharing Ratio between Commercial Islamic Banks in Indonesia and Islamic Banks in Malaysia. This result is still not comprehensive because it is not known whether the difference is significant or not. The following table will show a more comprehensive result:

The table shows the value of Sig. Levene's Test for Equality of Variances 0.094 > 0.05, it can be concluded that the data variance between Commercial Islamic Banks in Indonesia and Islamic Banks in Malaysia is homogeneous or the same. The table also shows the value of Sig. (2-tailed) in the Equal Variances Assumed section of 0.564 > 0.05, it can be concluded that there is no significant difference in financial performance based on the Profit Sharing Ratio at Islamic Commercial Banks in Indonesia and Islamic Banks in Malaysia. This insignificant

difference can be proven by looking at the "Mean Difference" value of 0.0983 which shows the difference between the average value of the Profit Sharing Ratio at Commercial Islamic Banks in Indonesia and Islamic Banks in Malaysia (0.42623 - 0.32793 = 0.0983) and the difference is between -0.24020 to -0.43679 (Lower and Upper values at 95% Confidence Interval of Difference). The results of this study are not in line with the results of Sadiah's research (2019) which states that there are significant differences in financial performance based on the Profit Sharing Ratio in Islamic banks in Indonesia and Malaysia.

#### 4.2 Zakat Performance Ratio

Based on the table below, it is known that there are 32 data on Zakat Performing Ratio for Indonesia, while for Malaysia there are 36 data. The average value of the Zakat Performing Ratio of Commercial Islamic Banks in Indonesia is 0.00756, while the Zakat Performing Ratio of Islamic Banks in Malaysia is 0.00620. Thus, it can be concluded that there is a difference in the average Zakat Performing Ratio between Commercial Islamic Banks in Indonesia and Islamic Banks in Malaysia. This result is still not comprehensive because it is not known whether the difference is significant or not. More comprehensive results can be seen through the following table:

**Group Statistics** Country Ν Mean Std. Deviation Std. Error Mean 32 .31019677 .05483556 **Profit Sharing Ratio** Indonesia .4262277 Malaysia 36 .3279340 .91269728 .15211621

Table 1. Descriptive statistics table - Profit sharing ratio

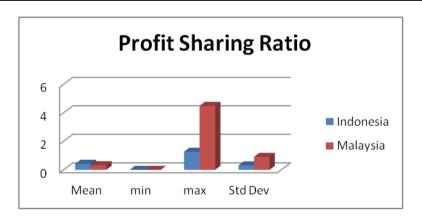


Fig. 1. Descriptive statistics of profit sharing ratio 2017-2020

Table 2. Table independent sample t-test - Profit sharing ratio

Independent Sa	amples Test	Levene for Equ Varia	•	t-test for Equality of Means						
		F S	Sig.	t	df	Sig. (2- tailed)	Mean Difference	Std. Error Difference	95% Confidence Interval of the Difference	
									Lower	Upper
Profit Sharing Ratio	Equal variances assumed	2.881	.094	.580	66	.564	.09829365	.16953866	24020120	.43678851
	Equal variances not assumed			.608	43.851	.546	.09829365	.16169812	22761868	.42420599

Table 3. Descriptive statistics table – Zakat performing ratio

Group Statistics					
	Country	N	Mean	Std. Deviation	Std. Error Mean
Zakat Performing Ratio	Indonesia	32	.0075615	.03120381	.00551611
•	Malaysia	36	.0062028	.01572099	.00262017

Table 4. Table independent sample t-test – Zakat performing ratio

Independent	Samples Test	Lovono	's Tost for				t-tost for Equ	iality of Moans		
		Levene's Test for Equality of Variances				t-test for Equality of Means				
		F Sig.	t	df	Sig. (2- tailed)	Mean Difference	Std. Error Difference	95% Confidence Interval of the Difference		
									Lower	Upper
Zakat Performing	Equal variances assumed	.147	.703	.231	66	.818	.00135867	.00589337	01040782	.01312516
Ratio	Equal variances not assumed			.222	44.558	.825	.00135867	.00610677	01094437	.01366171

The table below shows the value of Sig. Levene's Test for Equality of Variances 0.703 > 0.05, it can be concluded that the data variance between Commercial Islamic Banks in Indonesia and Islamic Banks in Malaysia is homogeneous or the same. The table also shows the value of Sig. (2-tailed) in the Equal Variances Assumed section of 0.818 > 0.05, it can be concluded that there is no significant difference in financial performance based on the Zakat Performing Ratio in Islamic Commercial Banks in Indonesia and Islamic Banks in Malavsia. The results of this study are also not in line with the results of Sadiah's research [26] which states that there significant differences financial in performance based on the Zakat Performing Ratio in Islamic banks in Indonesia and Malavsia.

#### 4.3 Equitable Distribution Ratio - Qardh

The table shows that there are 32 data on Zakat Performing Ratio for Indonesia, while for Malaysia there are 36 data. The average value of the Zakat Performing Ratio of Commercial Islamic Banks in Indonesia is 0.30916, while the Zakat Performing Ratio of Islamic Banks in Malaysia is 0.01365. Thus, it can be concluded that there is a difference in the average Zakat Performing Ratio between Commercial Islamic Banks in Indonesia and Islamic Banks in Malaysia. This result is still not comprehensive because it is not known whether the difference is significant or not. More comprehensive results can be seen through the following table:

Based on the table, it is known that the value of Sig. Levene's Test for Equality of Variances 0.000 < 0.05, it can be concluded that the data variance between Commercial Islamic Banks in Indonesia and Islamic Banks in Malaysia is not homogeneous or not the same. The table also shows the value of Sig. (2-tailed) in the Equal Variances not Assumed section of 0.000 < 0.05, it can be concluded that there is a significant difference in financial performance based on the Equitable Distribution Ratio-Qardh at Commercial Islamic Banks in Indonesia and Islamic Banks in Malaysia. The results of this study are also not in line with the results of Sadiah's research [26] which states that there is no significant difference in financial performance based on the Equitable Distribution Ratio-Qardh in Islamic banks in Indonesia and Malaysia.

#### 4.4 Halal vs Non-Halal Income Ratio

The table shows that there are 32 data on Halal vs Non-Halal Income Ratio for Indonesia, while for Malaysia there are 36 data. The average value of Halal vs. Non-Halal Income Ratio of Sharia Commercial Banks in Indonesia is 0.9960523, while Halal vs. Non-Halal Income Ratio of Islamic Banks in Malaysia is 0.9979332. Thus, it can be concluded that there is a difference in the average Halal vs. Non-Halal Income Ratio between Commercial Islamic Banks in Indonesia and Islamic Banks in Malaysia. This result is still not comprehensive because it is not known whether the difference is significant or not. More comprehensive results can be seen through the following table:

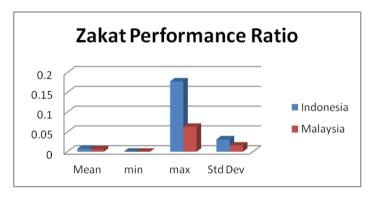


Fig. 2. Descriptive statistics of zakat performance ratio 2017-2020

Table 5. Descriptive statistics table – Equitable distribution ratio-qardh

Group Statistics									
	Country	N	Mean	Std. Deviation	Std. Error Mean				
Equitable Distribution	Indonesia	32	.3091556	.28079295	.04963765				
Ratio_Qardh	Malaysia	36	.0136538	.07018391	.01169732				

Table 6. Table independent sample t-test – Equitable distribution ratio-qardh

Independent S	Samples Test	Levene's Test for Equality of Variances		t-test fo	or Equality	of Means				
		F	Sig.	t	df	Sig. (2- tailed)	Mean Difference		95% Confidence Interval of the Difference	
									Lower	Upper
Equitable Distribution	Equal variances assumed	67.867	.000	6.109	66	.000	.29550177	.04837532	.19891732	.39208622
Ratio_Qardh	Equal variances not assumed			5.794	34.445	.000	.29550177	.05099729	.19191206	.39909148

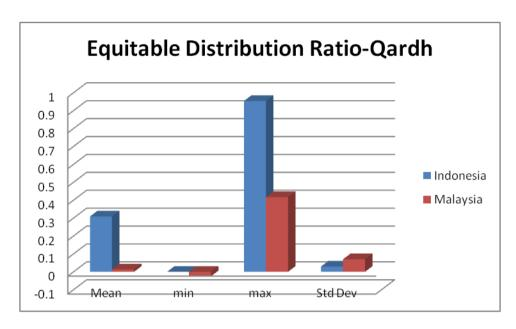


Fig. 3 Descriptive statistics of equitable distribution ratio - Qardh 2017-2020

Table 7. Descriptive statistics table - halal vs non-halal income ratio

<b>Group Statistics</b>					
	Country	N	Mean	Std. Deviation	Std. Error Mean
Halal vs Non-Halal	Indonesia	32	.9960523	.01985039	.00350909
Income Ratio	Malaysia	36	.9979332	.00872747	.00145458

The table below shows that the known value of Sig. Levene's Test for Equality of Variances 0.395 > 0.05, it can be concluded that the data variance between Commercial Islamic Banks in Indonesia and Islamic Banks in Malaysia is homogeneous or the same. The table also shows the value of Sig. (2-tailed) in the Equal Variances Assumed section of 0.608 > 0.05, it can be concluded that there is no significant

difference in financial performance based on Halal vs. Non-Halal Income Ratio at Commercial Islamic Banks in Indonesia and Islamic Banks in Malaysia. The results of this study are also not in line with the results of Sadiah's research [26] which states that there are significant differences in the performance of Islamic banks based on Halal vs. Non-Halal Income Ratio in Islamic Banks in Indonesia and Malaysia.

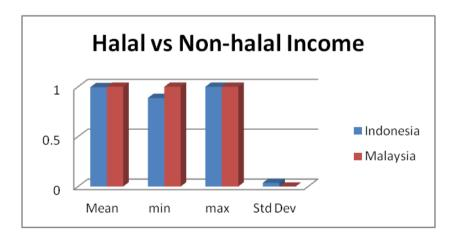


Fig. 4. Descriptive statistics of halal vs non-halal Income 2017-2020

Table 8. Table independent sample t-test – Equitable distribution ratio-qardh

Independent S	amples Test		ne's Test quality of		t-test for Equality of Means						
			iances								
		F	Sig.	t	df	Sig. (2- tailed)	Mean Difference	Std. Error Difference		ence Interval Difference	
						-			Lower	Upper	
Halal vs Non- Halal Income Ratio	Equal variances assumed	.733	.395	516	66	.608	00188082	.00364816	00916460	.00540296	
7.0.10	Equal variances not assumed			495	41.484	.623	00188082	.00379862	00954957	.00578793	

#### 5. CONCLUSION AND SUGGESTION

#### 5.1 Conclusion

- Based on the ratio of several indicators of the Islamicity Performance Index, Islamic banks in Indonesia in terms of PSR are quite good at managing profit sharing on the financing provided. Meanwhile, in terms of ZPR, it is still necessary to increase the distribution of zakat from shareholders for the welfare of the community. Then in terms of distribution of funds Qardhul Hasan seen from the EDR of Islamic banks in Indonesia is quite good, but if judged by the Islamicity Performance Index score it is still not satisfactory. In terms of Halal vs Non-Halal Income, Islamic banks in Indonesia are very good at disclosing the parts of halal and nonhalal income.
- 2. Based on the ratio of several indicators of the Islamicity Performance Index, Islamic banks in Malavsia in terms of PSR are already good in managing profit sharing on the financing provided. Meanwhile, in terms of ZPR, it is still necessary to increase the distribution of zakat from shareholders for the welfare of the community. Then in terms of distribution of Qardhul Hasan funds, seen from the EDR of Islamic banks in Malaysia, it is not good, because it is lacking in disclosure of the distribution of Qardhul Hasan funds. In terms of Halal vs Non-Halal Income, there are still Islamic banks in Malaysia that have not disclosed the value of non-halal income, so the value obtained is not accurate.
- 3. There is no significant difference in the performance of Islamic banks based on the Profit Sharing Ratio, Zakat Performing Ratio and Halal vs. Non-Halal Income Ratio in Islamic Banks in Indonesia and Malaysia.
- There is a significant difference in the performance of Islamic banks based on the Equitable Distribution Ratio-Qardh in Islamic banks in Indonesia and Malaysia.

#### 5.2 Suggestion

- For Islamic banks in Indonesia and Malaysia to pay more attention to performance based on the Islamicity Performance Index considering the small average value of the ratio of each indicator of the Islamicity Performance Index.
- 2. For Islamic banks in Malaysia to disclose more items that are in accordance with the

Islamicity Performance Index in their financial reports.

#### **COMPETING INTERESTS**

Author has declared that no competing interests exist.

#### **REFERENCES**

- Available: https://ibtimes.id/data-populasipenduduk-muslim-2020-indonesiaterbesar-di-dunia/.
- 2. Available:https://www.ojk.go.id/id/kanal/sya riah/data-dan-statistik/statistik-perbankan-syariah/Default.aspx
- 3. Available: https://www.theasianbanker.com/ab500/20 18-2019/strongest-islamic-banks.
- Available: https://economy.okezone.com/read/2021/0 4/23/320/2399667/perbankan-syariah-ritertinggal-jauh-dari-malaysiadiakses11/ 05/2022
- 5. Wijaya I, Kustyarini E, Maulida P. Analisis Kinerja Bank Umum Syariah berdasarkan Islamicity Performance Index Pada Bank Syariah Mandiri. J Riset. 2021b;7(2):60-75. DOI: 10.25134/jrka.v7i2.4859
- 6. Available:https://www.kompasiana.com/siti nurlaelaghofar/5e73a64c097f364fc7667ee 7/bagaimana-kondisi-perbankan-syariah-di-indonesia-saat-ini?page=all.
- 7. Available:https://republika.co.id/berita/q55x jj383/aset-perbankan-syariah-malaysia-capai-rp-2789-triliun
- 8. Available:https://databoks.katadata.co.id/datapublish/2021/09/30/sebanyak-8688-penduduk-indonesia-beragama-islam#:~:text=Berdasarkan%20data%20Direktorat%20Jenderal%20 Kependudukan. 86%2C88%25%20beragama%20Islam.
- Sadiah H. Analysis of the financial performance assessment of Islamic commercial banks using the Islamicity performance index (comparative study of Indonesia and Malaysia in 2013-2018) [thesis]; 2019.
- 10. Antonio MS. Islamic Bank: from theory to practice. Echo Human Press; 2001.
- 11. Available:https://www.cnnindonesia.com/in ternasional/20210918181902-106-696215/5-negara-mayoritas-muslim-tanpa-svariat-islam.
- 12. Available:https://www.alinea.id/bisnis/mark et-share-bank-syariah-hanya-6-4-b2c7V95Rq.

- 13. Hakim N, Rafsanjani H. The effect of internal capital adequacy ratio (car), financing to deposit ratio (Fdr), and operating costs per operating income in increasing the profitability of the Islamic banking industry in Indonesia. J Islamic Banking. 2016;1(1):60-74.
- Nugroho L, Badawi A, Nugraha E, Putra YM. What determines Islamic performance ratio of Islamic banking in Indonesia? an analysis using financing to deposit ratio as moderator. Share J Islamic Econ Fin. 2021;10(1):104-23.
   DOI: 10.22373/share.v10i1.9314
- 15. Wijaya I, Kustyarini E, Maulida P. Performance Analysis of Islamic Commercial Banks based on the Islamicity Performance Index at Bank Syariah Mandiri. J Financ Res Acc (JRKA). 2021a;7(2):60-75. DOI: 10.25134/irka.v7i2.
- Hameed S, Wirman A, Alrazi B, Nazli M, Pramono S. Alternative disclosure & performance measures for Islamic Banks. Second Conference on Administrative Sciences: Meeting the Challenges of the Globalization Age. 2004, 19–21. DOI: 10.1088/1751-8113/44/8/085201
- 17. Triyuwono I. Metaphors of zakat and Shari'ah enterprise theory as basic concepts in shaping Shari'ah accounting. JAAI. 2001;5(2):131-45.
- Fitriana N, Rosyid A, Fakhrina A. Level of health of sharia soe bank with conventional soe bank: RGEC method (risk profile, good corporate governance, earning and capital). J Econ Bus. 2015; 17(02):1-12.
- Andiyansari CN. Mudharabah contract in the perspective of fiqh and sharia banking. SALIHA J Islamic Educ Relig. 2020;3(2): 42-54.

- DOI: 10.54396/saliha.v3i2.80
- Karim A. Financing with the musyarakah contract system on projects by PT BPRS SAFIR Bengkulu. Bengkulu State Islamic institute (IAIN) [thesis]; 2017.
- 21. Nugroho L, Nugraha E, Badawi A. The determinant of Islamic performance ratio: do financing deposit ratio, financing quality, and return on asset ratio matters? GReviewIEB. 2020;8(2):113-22. DOI: 10.14421/grieb.2020.082-04
- 22. Ahmad S, Alam S, Rahim S, Aulia D, Latif I. Sources and utilization of corporate zakat funds based on sharia accounting concepts. Acc Fin Research. 2020;8(3): 611-8.
  - DOI: 10.17509/jrak.v8i3.24491
- 23. Kurniawan FH, Mahri AJW, Al Adawiyah RA. Analisis Kinerja Keuangan Bank Umum Syariah di Indonesia berdasarkan Islamicity Performance Index Periode 2015-2019. ajeks: Journal of Islamic Economics, Finance & Business. 2021;3 (2):230-53.
  - DOI: 10.47467/alkharaj.v3i2.337.
- 24. Ash-Shiddiqy M. Analysis of Qardh financing contracts and loan repayment efforts at Islamic microfinance institutions.
- 25. Available:https://r.search.yahoo.com/\_ylt= Awrx5kqJtkhhVaEArwRP5At.;\_ylu=Y29sb wMEcG9zAzEEdnRpZAMEc2VjA3Ny/RV= 2/RE=1632184074/RO=10/RU=https%3A %2F%2Fjournal.uii.ac.id%2FCIMAE%2Far ticle%2Fdownload%2F11719%2F8923/RK =2/RS=w\_VvKSnCXbu012Ph2oVkSEzMI9 k-. Conference on Islamic Management, Accounting, and Economics (CIMAE). Vol. 1: 2018:105.
- 26. Sabirin. ISLAMICITY performance index and financial health of Sharia commercial banks in Indonesia. J Islamic Acc Fin. 2021;9(2):131-46.

© 2023 Chairunesia; This is an Open Access article distributed under the terms of the Creative Commons Attribution License (http://creativecommons.org/licenses/by/4.0), which permits unrestricted use, distribution, and reproduction in any medium, provided the original work is properly cited.

Peer-review history:
The peer review history for this paper can be accessed here:
https://www.sdiarticle5.com/review-history/92531